

Underground Combination Air Valve

Description

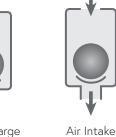
The D-090 integrates the D-040 Combination Air Valve with the added feature of a sub-surface compact housing. A unique check valve allows for the disconnection and removal of the air valve from the housing without the need to shut down the flow of the pipeline, even when under line pressure.

Installation

- Water distribution lines
- Areas susceptible to freezing
- Rural areas provides protection against damage and vandalism
- Urban areas integrated with existing sub-surface municipal infrastructures
- Public and private areas keeps aboveground areas aesthetically unobstructed

Operation







Automatic Air Release







One Way Out

One Way In

Non Slam





Features and Benefits

Body and internal parts - high-strength reinforced composite and rubber materials	non-corrosive and durable		
Integral check valve	shuts automatically for removal and maintenance		
Unique valve box check valve	drains water and prevents water intake		
Dynamic design	high capacity air discharge		
Rolling seal mechanism	leak-free sealing over wide range of pressure differentials		
Lightweight and compact silhouette	easy installation and maintenance		
Safety pressure control	gradual pressure release of valve prior to maintenance protects inner locking mechanism and the operator		

Technical Specifications

Size range	2" - 4"		
Sealing pressure range	e 0.1 - 10 bar (PN10), 0.2 - 16 bar (PN16)		
Testing pressure 1.5 times maximum working pressure			
Temperature	Maximum working temperature: 60° C. Maximum intermittent temperature: 90° C.		
Upon ordering, please specify: model, size, working pressure, thread/flange standard and type of liquid			

The valve installed under the air valve must be fully open to prevent damage or malfunction and ensure performance within the specifications of the air valve.

For complete installation instructions, please refer to the IOM document.





> Valve Selection Options

Valve connection	Threaded male BSPT/NPT (2") Flanged ends to meet various requested standard (2", 3", 4")
Box lengths 500 mm, 755 mm, 1055 mm, 1305 mm, 1555mm, 1830mm, 2135mm, 2440mm	
Optional add-on components	One-way out attachment, allows for air discharge only, prevents air intake One-way In attachment, allows air intake only, not allowing air discharge Non-slam, discharge-throttling attachment, allows full air intake, throttles air discharge
Pressure rating	PN10 / PN16
Additional product configurations	Internal frost protection Flood Guard Flushing tap



One-way



Flushing tap



Flood guard




Internal frost protection





Dimensions and Weight

	2" (50m	ım) THR	2" (50mm) FL		3" (80mm) FL		4" (100mm) FL	
Length (mm)	Width (mm)	Weight (kg)						
500		5.8	-	5.5	202	6.2	228	6.7
755		7.3		6.9		7.6		8.1
1055		8.9		8.5		9.2		9.7
1305	202	9.9	202	9.5		10.2		10.7
1555	202	11.1		10.7		11.4		11.9
1830		12.4		12.0		12.7		13.2
2135		13.7		13.3		14.0		14.5
2440		15.0		14.6		15.3		15.8



Orifice Area (mm 2) | A / V 7.8 | Auto. 100

NOTE

Dimension A in the picture and in the table shows the maximum product width. All product weights are approximate, due to the differences in flange standards, materials and variable accessories.

Non-slam Add-on Component Data Table for Variable Orifices

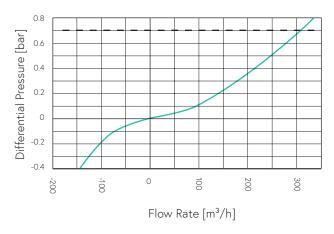
Discharge orifice	Total NS area	NS orifice	Switching point	Flow at 0.4 bar
(mm)	(mm²)	(mm)	(bar)	(m³/h)
37.5	12.6	4	Spring loaded	



> Flow Charts

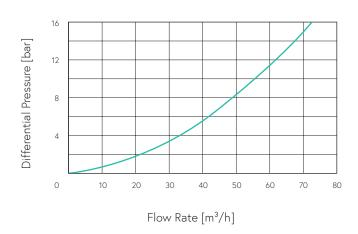
D-090

Air & Vacuum Flow Rate



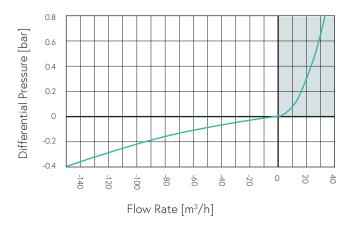
_ _ _ Max. recommended design air discharge

Automatic Air Release Flow Rate

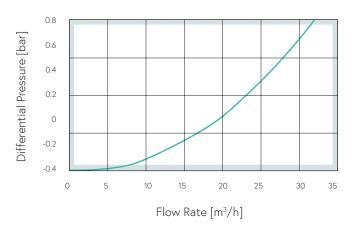


D-090 NS

Air & Vacuum Flow Rate



Air Discharge Flow Rate





Parts List and Specifications

	Part	Material	
1	Valve Box Assembly		
1a	Cover	Polypropylene	
1b	Air Valve Box	PVC	
1c	Insulation Cover	Aluminum Coated Foamed PE	
1d	Base	Reinforced Nylon	
1e	Drainage Connector	Polypropylene + Acetal	
1f	Check Valve	Acetal + NBR + Stainless Steel	
1g	Adaptor	Stainless Steel 316	
2	Bridge & Rod Assembly		
2a.	Bridge Assembly	Reinforced Nylon	
2b.	Tightening Rod	Stainless Steel 304	
2c.	Lock Pin	Stainless Steel 304	
3	D-040 Air Valve Assembly		
За	One-Way or NS Check Valve (Optional)	Acetal + NBR + Stainless Steel	
3b	body	Reinforced Nylon	
3с	sealing assembly	Stainless Steel + R.N + EPDM	
3d	float	Polypropylene	
Зе	clamping stem	Reinforced Nylon	
3f	O-ring	BUNA-N	
3g	base	Reinforced Nylon	
3h	O-ring	NBR	
4	Flange Assembly (Optional)		
4a	O-ring	NBR	
4b	Flange	Reinforced Nylon	

