

D-060 NS SB PN 16 D-060-C NS SB PN 16 D-062 NS SB PN 25





Underground Air Valve System for Potable Water

Description

The D-060NS SB is a complete product package that combines the reliable and efficient properties of the A.R.I. D-060 NS Combination Air Valve with the added feature of a sub-surface valve that can be buried below ground. A specially designed gear box operated horizontal sliding disc valve - situated at the base of the D-060 NS SB assembly - allows for the air valve disconnection and maintenance from ground level.

This gear box operated shut-off valve is equipped with a safety mechanism enabling disconnection and removal of the D-060NS air valve from its subsurface housing, even when the system is under pressure. Since service and maintenance operations of the unit are performed entirely from the surface, there is no need for safety considerations associated with confined space entry. The D-060 NS series Combination Non Slam Air Valve is a surge-dampening, slam-preventing, 3-stage combination air valve. The air valve provides high capacity vacuum protection and, at the same time, efficient surge suppression.

The air release component is designed to automatically release small pockets of air to the atmosphere as they accumulate along a pipeline or piping system when it is full and operating under pressure. The air & vacuum component is designed to automatically discharge or admit large volumes of air during the filling or draining of a pipeline or piping system. This valve will open to relieve negative pressures whenever water column separation occurs. The non slam component is designed to throttle air discharge through the smaller orifice of the non-slam disc to prevent surge.

Applications

- Municipal and industrial water conveyance systems.

Operation

The D-060 HF NS series Combination Non Slam Air Valve is a surge-dampening, slam-preventing, 3-stage combination air valve. The air valve provides high capacity vacuum protection and, at the same time, efficient surge suppression.

- 1. At sudden drainage and/or water column separation (sudden pump trips or valve closure, for instance), the air & vacuum orifice admits air at high flow rates, thus preventing vacuum.
- 2. As the water column and/or pressure wave returns, large volumes of air are discharged at high velocities, raising the non-slam disc, partially closing the air & vacuum orifice and allowing air to exhaust slowly through the smaller orifice of the non-slam disc.

- 3. This slowly exhausting air pocket dampens the slam of the returning water column, thus suppressing the pressure surge. As the water flow arrives at a much slower rate, dampened by the slower air discharge, it buoys up the main float, gently closing the air & vacuum component of the air valve.
- 4. The S-050-C, S-052, S-015 air release component continues releasing air while the pipeline and the air valve are pressurized.

Without air valves, pockets of accumulated air may cause the following hydraulic disturbances:

- Restriction of effective flow due to a reduction of the flow area. In extreme cases this will cause complete flow stoppage.
- Obstruction of efficient hydraulic transmission due to air flow disturbances.
- Acceleration of cavitation damages.
- Increase in pressure transients and surges.
- Internal corrosion of pipes, fittings and accessories.
- Dangerous high-energy bursts of compressed air.
- Inaccuracies in flow metering

Main Features

D-060 NS SB Underground Air Valve System for Potable Water:

- The D-060 NS SB incorporates an integral, flat, gear box operated horizontal sliding disc valve with a 2", 3"full bore passage.
- The shut-off valve is operated from the surface.
- The quick connector between the adaptor and the shut-off valve facilitates detachment during handling.
- The integrated assembly handle eases the process of lifting the air valve assembly out from the valve box.
- Pipe connections: 3"threaded (BSP/NPT) or flanged, in accordance with all standards.
- Safety elements: Disengaging the air valve is safeguarded: unless the shut-off valve is in the closed"position and the internal pressure is released, it is not possible to extract the air valve.
- All parts are corrosion resistant: Metal parts made of Stainless Steel, Ductile Iron or steel, Composite material parts made of Nylon.
- Drainage system: a special one-way valve that drains the water from the valve box and does not admit water.

D-060 NS / D-060-C NS / D-062 NS Combination Air Valve:

- Working pressure range:

D-060 NS: 0.2 -16 bar D-060-C NS: 0.2 - 16 bar D-062 NS: 0.2 - 25 bar

D-060 NS-SB



- Testing pressure for the air valve is 1.5 times its working pressure.
- Maximum working temperature: 60°C.
- Maximum intermittent temperature: 90°C.
- All main flow cross-sections are equal or greater than the nominal port area.
- Aerodynamic design enables high flow rates of air both at intake and at discharge.
- Reliable operation reduces water hammer incidents.
- Dynamic design allows for high capacity air discharge while preventing premature closure.
- Special orifice seat design: bronze and E.P.D.M. rubber, assures long-term maintenance-free operation.
- Screen protected outlet.
- The upper screen is protected with a protective cover.
- FBE coating, both interior & exterior, according to the standard DIN 30677-2.

Air Release Component

- Body made of high strength materials.
- All operating parts are made of specially selected corrosion-resistant polymer materials.
- Large size air release orifice:
- 1. Dramatically reduces the possibility of obstruction by debris.
- 2. Discharges high air flow rates.
- 3. One size orifice for a wide pressure range (up to 25 bar), achieved by the rolling seal mechanism.

Advantages and Benefits

- Relatively lightweight and convenient to install.
- Sub-surface installation.
- Low installation costs:
- No need for expensive, large excavation.
- No need for expensive, human-accessible manholes.
- Low Maintenance costs:
- No need for specialized tools or safety equipment.
- One person for operation and maintenance.
- Clean and environmentally friendly.
- Safe in operation:
- Greatly reduces danger of contact with local fauna snakes and scorpions, etc!
- Entirely operated and maintained from ground level.
- Reliable and efficient operation:
- Dynamic design allows high velocity air discharge while preventing premature closure.
- Unique Rolling Seal mechanism.
- Since the valve is a sub-surface (underground), it is more resistant to frost conditions.

Valve Selection

- Two different installation lengths:
- 1. 800 mm tube; complete system length: 875 mm.
- 2. 1000 mm tube; complete system length: 1075 mm.

Note

For best suitability, it is recommended to send the fluid chemical properties along with the valve request.

Upon ordering, please specify: model, size, working pressure, threads standard and type of liquid.

Sample Installation Scheme

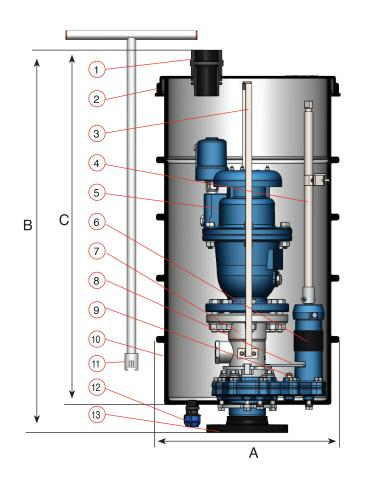


Important Information: Prior to site preparation and installation, please refer to the D-060 NS SB Installation and Maintenance Manual for all the relevant instructions and information. The manual can be obtained by contacting the A.R.I marketing dept., from your local A.R.I. distributor or downloading the file from our website.



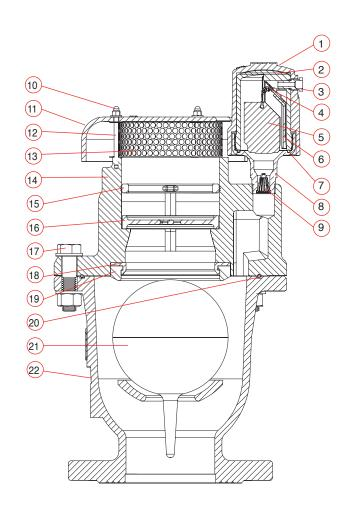
UNDERGROUND AIR VALVE SYSTEM PARTS LIST AND SPECIFICATION

No.	Part	Material			
1.	Vent Outlet	Polyethylene			
2.	Valve Box Cover	Polyethylene			
3.	Lifting Handle	Stainless Steel 304			
4.	Operating Rod	Stainless Steel 304			
5.	Air Valve	see below			
6.	Sliding Disc Valve	DI + STST+ EPDM			
		/STST+STST+ EPDM			
7.	Adaptor - Quick Connector	Stainless Steel 316			
8.	Safety Handle	Stainless Steel 316			
9.	Pressure Release Outlet	Stainless Steel SAE 316			
10.	Valve Box	Polyethylene			
11.	"T" Key	Stainless Steel 304			
12.	Drainage One Way Valve	Polypropylene + Acetal			
	Connection				
13.	Flange 3" 4"	Reinforced Nylon			
		/ Stainless Steel 316			



D-060 NS / D-060-C NS / D-062 NS PARTS LIST AND SPECIFICATION

No.	Part	Material
1.	Shell	Ductile Iron
2.	Body	Reinforced Nylon
3.	Air Release Outlet D-060	Reinforced Nylon
	D-060-C / D-062	Brass
4.	Rolling Seal	EPDM
5.	Float	Foamed Polypropylene
6.	Clamping Stem	Reinforced Nylon
7.	O-Ring	BUNA-N
8.	Base	Brass
9.	Strainer	Nylon
10.	Domed Nut & Washer	Stainless Steel 304
11.	Screen Cover	Ductile Iron / Cast Iron
12.	Threaded Rod	Stainless Steel 304
13.	Screen	Stainless Steel 304
14.	Cover	Ductile Iron
15.	Ring	Stainless Steel 316
16.	Flap	Stainless Steel 316
17.	Bolt, Nut & Washer	Steel, Zinc Cobalt Coated
18.	Orifice Seat	Bronze
19.	Orifice Seal	EPDM
20.	O-Ring	BUNA-N
21.	Float	Polycarbonate / Stainless Steel
22.	Body	Ductile Iron

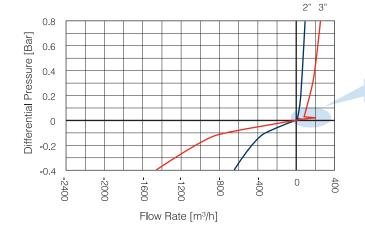




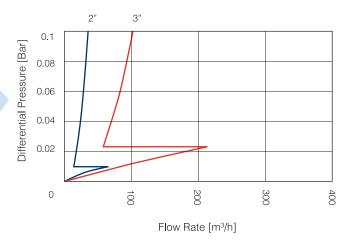
DIMENSIONS AND WEIGHTS

Model	Dimensions mm			Weight Kg.		Orifice Area mm ²	
	Α	В	С	2"	3"	A/V	Auto.
L800 D-060 NS	448	935	866	52.1	61.1	5030	12
L800 D-060-C NS / D-062 NS	448	935	866	55.1	63.6	5030	12
L1000 D-060 NS	448	1135	1066	55.5	65.0	5030	12
L1000 D-060-C NS / D-062 NS	448	1135	1066	58.5	67.0	5030	12

AIR & VACUUM FLOW RATE



AIR DISCHARGE SWITCHING REGION



PN 16 AUTOMATIC AIR RELEASE FLOW RATE



PN 25 AUTOMATIC AIR RELEASE FLOW RATE

